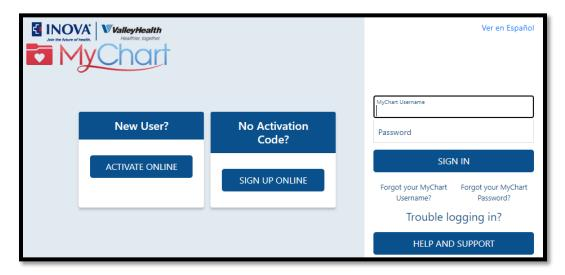
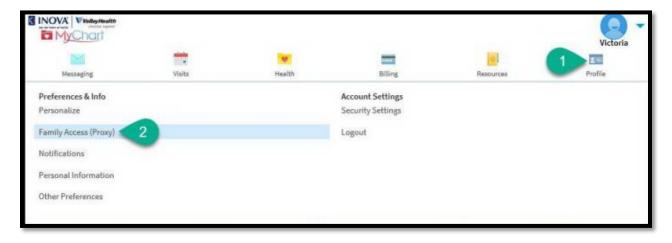
MyChart Proxy Access for Children Age 0-13

- 1. Log in to your Inova/ValleyHealth MyChart account from a computer at https://mychart.inova.org/mychart
 - a. Requesting proxy access is not available via the MyChart mobile application



2. Within MyChart, click on "Profile" and then click on "Family Access(Proxy)"



3. Click on "Request Access to Your Minor's Record from Inova"

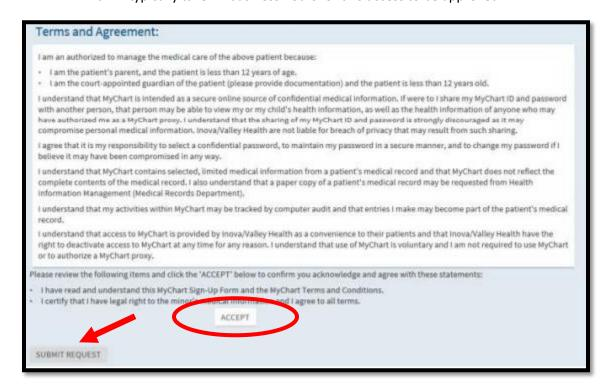


4. Complete the Minor's and Parent/Guardian Information





- a. Review Terms & Agreement
- b. Click Accept
- c. Click Submit Request
 - i. It will typically take 72 business hours for this access to be approved.



- 5. After the 72 hour period, log in to your (the parent) MyChart account as normal and you should see the child's account next to your name
 - a. The secondary bubble, which is green in this case, is representative of proxy access. This will appear for each child you have proxy access to (so long as the full process has been completed).

